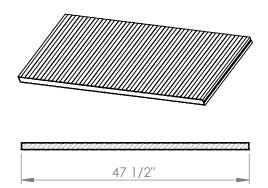
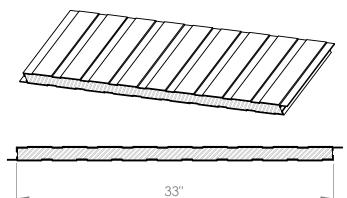
# **ABPI PANEL PRODUCTS**

# FOR INDUSTRIAL, AGRICULTURAL, & COMMERCIAL APPLICATIONS

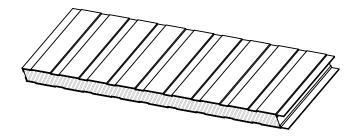
## **ABPI - SQUARE EDGE - DOUBLE SKIN**



**ABPI - LAP JOINT - DOUBLE SKIN** (UTILIDOR)



#### ABPI - SLEEVE JOINT - DOUBLE SKIN (UTILIDOR)



33"



A Better Panel Inc. Box 6165 4006 - 60th Ave Innisfail, AB T4G 1S8 www.abetterpanel.com ph: 403-227-4545 fax: 403-227-4535 toll free: 1-877-352-7979

### TECHNICAL INFORMATION

Square Edge Panel Panel Thickness: 1 1/2" Panel Width: Square Edge 47 1/2" coverage

Lap Joint / Sleeve Joint Panel Panel Thickness: 1 1/2", 2", 2 1/2", 3", 4" & 6" Panel Width: Lap / Sleeve Joint - 33"coverage

Minimum: 4'-0" Panel Length: Maximum: 40'-0" other lengths available on request\*\*

Skin Thickness: Standard 26 ga. other gauges available by request\*\*

Skin Materials: Galvanized (G90) Galvalume Painted Stainless Steel by request\*\*

Insulation. Polyurethane

Density: 2.5 lbs./cu.ft. minimum

R-Value: R 7.14 / inch

Fire Testing in accordance with CAN/ULC S102-M88 Flame Spread: 65 Smoke Development: 210

C.F.I.A. APPROVAL (on selected panels- # A399)

#### WEIGHT CHART: lbs/sq.ft.

Panel Thickness Double Skin Skin Material Ga. 1.5" 2" 2.5" 3" 4" 6" Galvanized

Galvalume Painted

26 2.2 2.32.4 2.5 2.7 3.1 26 2.1 2.22.3 2.4 2.6 3.0 26 2.1 2.22.3 2.4 2.6 3.0 Stainless Steel 26 1.9 2.02.1 2.2 2.4 2.8

Please contact ABPI's Technical Department for more info.

DATE NAME DRAWN SD Nov./12 CHECKED ENG APPR MFG APPR. COMMENTS SIZE DWG. NO REV **ABPI PANEL-1** Α SHEET 1 OF 1 DO NOT SCALE DRAWING SCALE-1-1